612/2 ART AND DESIGN Paper 2 2024 4 hours



UGANDA NATIONAL EXAMINATIONS BOARD

Uganda Certificate of Examinations

ART AND DESIGN

Paper 2 Art Making-Practical

4 hours

INSTRUCTIONS TO CANDIDATES:

This paper has **one compulsory** *examination item.*

This paper will be done in **two** *sessions;*

- (i) *Planning Session (1 hour- Morning)*
- (ii) *Production Session (3 hours Afternoon).*

Bulky materials such as cement, clay, stone, hard wood or materials which may lose the intended shapes and forms should be avoided.

Avoid using materials which may easily decompose in the process of transportation from the school to UNEB stores.

Read the scenario provided and then answer accordingly using the appropriate materials and tools to generate a suitable artwork/form.

Note:

Your product/work may be generated from any discipline of Art and Design for as long as it is in the direction of the scenario given.

Art Making (Practical)

Item 1.

Uganda celebrates her independence on 9th October each year. This year 2024, many guests have been invited from different countries of the world. The organizers of this function intend to give their visitors artistic gifts. They are tasking each school that offers art to participate in the preparation. The gifts to be given to the invited guests should provide lasting memories about Uganda's independence.

Task:

As an art student, produce an artwork of your preference which the organizers will give to the invited guests as gifts.

612/1 ART AND DESIGN Paper 1 2024



UGANDA NATIONAL EXAMINATIONS BOARD

Uganda Certificate of Education

ART AND DESIGN

Paper 1Art History and Studio Technology-Theory

SCORING GUIDE

© 2024 Uganda National Examinations Board

Sample Test Items and Their Scoring Criteria for Lower Secondary Art and Design Curriculum 612/1 ART AND DESIGN

PART A: Art History (Theory)

Either:

1. During the pre-historic times, artists made a variety of artworks using different materials and tools from their environments. Their community and personal needs guided them on the kind of artworks they would produce. Their artworks would be either functional or decorative. The support pictures below show some of their works.



However, in Uganda today, some artists make artworks without necessarily using their environments. This has led to a few people appreciating art in their communities.

Task:

Produce a write-up advising Ugandan artists on how best they can make their artworks appreciated in their communities.

BASES	INDICATORS	EXPECTED RESPONSES	SC	ORING CRITER	RIA AND SCORI	ES
DASES	INDICATORS	EAFECTED RESPONSES	0	1	2	3
Relevant/ Focused Introduction	 Interpretation of text/context Interpretation of the support. 	 Brief explanation of the use of the environment and community in art production of the prehistoric period. Identification of figures A and B as African Tribal Stool and Pre historic rock painting (Altamira in Spain) respectively. Any other relevant responses 	Interprets neither text nor support correctly	Interprets either text or support correctly but not both.	interprets both text and support correctly.	
Appreciation/ Analysis	 Problem identification Provision of a relevant solution with explanations 	 PROBLEMS Explains failure by Ugandan artists to produce artworks that address personal and community needs. Explains failure by Ugandan artists to utilize social, cultural and material environment in art production. SOLUTIONS Explains possible solutions to the problems identified namely; Conducting research on personal 	Not able to identify, provide a relevant solution or does not write anything	Identifies a problem but is not able to suggest a solution or provides a solution without identifying a problem.	Identifies a problem, suggests a solution but does not explain	Identifies a problem and provides relevant solutions through explanation

BASIS OF ASSESSMENT FOR THE ITEM

DACEC	NDICATODS	EVECTED DECOMCES	S	SCORING CRITE	RIA AND SCOI	RES
BASES	INDICATORS	EXPECTED RESPONSES	0	1	2	3
		 and community needs. Utilizing materials and tools readily available from their environments. Adopting both traditional and emerging technology. Adopting environmentally friendly practices in art production. Promoting through avenues like exhibitions, symposiums, show casing artworks. Developing and producing literature about their art. Training/Skilling others. Producing more functional art relevant to the community. 				
Focused/	A relevant	A relevant summary of the problem	Does not	writes a		
Relevant Conclusion	summary of the write-up	and solutions	provide a summary of a write up	relevant summary of the problem and the solution generated in the write up. Writes a relevant summary of		

BASES	INDICATORS	EXPECTED RESPONSES	SCORING CRITERIA AND SCORES			
DASES	INDICATORS		0	1	2	3
				the problem		
				and the		
				solution		
				generated in		
				the write up;		
				indicating a		
				summary of		
				the problems		
				and the		
				possible ways		
				that can be		
				used to help in		
				appreciation		
				of Ugandan		
				Art.		

Or:

2. Uganda Government has received financial support from one of its development partners. The support is intended to renovate one of the sports stadiums in the country. The renovation is intended to improve on the strength and beauty of the walls of the sports facility.

Recently, the contractors who have been given this task visited the ancient buildings of Greece and Rome. They appreciated buildings which were constructed as early as the 7th Century and are still strong and attractive to date. Some of the buildings they saw are below;



Fig C.

Fig. D.

The contractors were told that architectural art keeps evolving and they now propose to borrow some of the knowledge and practice they got from the Greek and Roman buildings to improve on the strength and beauty of the stadium.

Task:

Assuming you are one of the contractors to renovate the sports stadium in Uganda, explain the architectural components you would borrow from the ancient Greek and Roman artists to beautify the walls of the sports stadium.

BASE	INDICATORS	EXPECTED RESPONSES	SCORING CRITERIA			
			0	1	2	3
Relevant/	• A brief	• A brief explanation	Does not give	Learner writes	Learner writes	
Focused	introduction	of architectural	any correct	1-2 correct	3-4 correct	
Introduction	 about ancient Greek and Roman architectural components. Interpretation of the supports in Figures C and DS . 	 components. Identifies ancient Greek and Roman art periods. Identifies Fig C as the Roman Colosseum. Identifies Fig D as Corinthian column. 	response or does not write anything at all	responses in a brief coherent statement	responses (and above) in a brief coherent statement	
Appreciation and	Identification	• Learner identifies	Does not	Learner	Learner	Learner
Analysis	 of components in Greek and Roman architecture. Explanation of the identified components. How the 	 and explains the Doric, Corinthian, Ionic and Composite columns, Arches and Post-Lintel techniques. Learner illustrates or gives examples of the above 	identify, explain, illustrate or give any architectural components	identifies, explains and or illustrates/gives examples of 1- 2 architectural components or Learner only identifies or explains or	identifies, explains and illustrates/gives 3-4 architectural components	identifies, explains, and illustrates/gives examples of 5- 6 architectural components

BASIS OF ASSESSMENT FOR THE ITEM

	ancient Greek and Roman architectural components can be used to improve the stadium (Showing linkage)	 components. Links the ancient Greek and Roman architectural components to the improvement of the stadium 		illustrates/gives 1-2 examples of architectural components	
Relevant/Focused Conclusion	Relevant conclusion about the ancient Greek and Roman architectural components and how they can improve on the wall of the stadium.	Learner gives a summary of the write up on the architectural components and how they can improve the wall of the stadium.	Learner does not provide a summary of the write up or writes nothing about the architectural components that can be used to enhance the strength of the walls of the stadium and its beauty.	Learner gives a relevant summary of the write up on the architectural components and how they can improve the walls and the beauty of the stadium in Uganda.	

PART B: Studio Technology (Theory)

Either:

3. Jacob loves art. During his leisure time, he likes visiting art galleries and craft shops. One time he bought these two pieces below from one of the Art galleries he visited.







When he reached, home he hanged the two pieces in his sitting room. His children got excited about these artworks and they requested him to explain how the artworks are produced and the purpose they serve. Unfortunately, Jacob could not explain to his children and therefore had to look for help from someone else.

Task:

If Jacob selected you, explain in writing to his children what is required and how to produce anyone (either **Fig. E or Fig. F**) of the artworks above and their purpose.

BASE	INDICATORS	EXPECTED RESPONSES		SCORING CR	ITERIA	
DASE	INDICATORS	EAFECTED RESPONSES	0	1	2	3
Focused/Rele vant Introduction	 Interpretation of message in text correctly Interpretation of the support 	 Interpretation of the text/context as a mosaic or collage. Interpretation of Fig E as a mosaic Interpretation of Fig F as a collage. 	Incorrect interpretation of text /context as not being a mosaic or wrong interpretation of Fig E as not being a mosaic or incorrect interpretation of Fig F as not being a collage	Learner correctly interprets text/context as a mosaic or collage or interprets Fig E as a mosaic, or interprets Fig F as a collage		
Materials And Tools	Identifies and explains the necessary materials and tools	Fig. E – Mosaic Materials Fibres, coloured glass, coloured paper, adhesives/glue, support/hard surface	Does not explain or illustrate any material or tool used in either Mosaic or Collage artwork.	Explains and illustrates at least one tool or one material used in either Mosaic or Collage artwork.	Learner explains and illustrates one material and one tool	Learner explains and illustrates not more than 2 materials and two tools required in the production of either a

BASIS OF ASSESSMENT FOR THE ITEM

DACE		EVDECTED DECDONCES		SCORING CR	RITERIA	
BASE	INDICATORS	EXPECTED RESPONSES	0	1	2	3
		Tools Cutters, Scissors, Gloves, Razorblades, Pencils, Pens. Fig. F – Collage Materials Paper, Fibres, Seeds, Glass,				Mosaic or a Collage
		 Photos, Paints, Fabric etc. Tools Pliers, Cutters, Gloves, Scissors, Pencils, Pens, Brushes, Pins, Nails etc. 				
Elements of Art	Explains the use of elements in the artwork.	Elements: Space, line, shape, colour	Learner does not explain any element	Learner explains 1-2 elements	Learner explains 3-4 elements	Learner explains the use of more than 4 elements in the production of either a Mosaic or a Collage
Principles of Art	Explains the use of PRINCIPLES	Principles: Variety, balance, contrast, pattern, rhythm, harmony,	Does not explain any principle	Explains 1-2 principles	Explains 3-4 principles	Explains more than 4 principles in the production

BASE	INDICATORS	EXPECTED RESPONSES	SCORING CRITERIA				
BASE	INDICATORS	EAPECIED RESPONSES	0	1	2	3	
	in the artwork.	variety.				of either a Mosaic or a Collage.	
Techniques/ Processes	Explains the process followed in the production of the artwork	Concept development Preparation of materials and tools Trialing (sketches) Transfer of sketches onto a support (hard surface) Application of materials (tesserae) onto the surface Finishing	Does not explain any of the steps	Explains 1-2 steps in chronological order OR explains 2 or more steps in no chronological order	Explains 3-4 steps in chronologica l order	Explains 5-6 steps in chronological order	
Purpose/ Use/ Function	Explains the importance/use/f unctions of the artwork	Explanations about the use/functions/ importance of the specific artwork (Fig. E or Fig. F) Decoration, income generation/employment, communication, study purpose, cultural preservation, tourism attraction	Does not explain any functions of the art work	Explains 1-2 functions of the art work	Explains 3-4 functions of the art work	Explains 5 functions of the art work (and above)	
Focused/ Relevant Conclusion	Writes a focused summary on correct interpretation, materials and tools, elements	A summary of the write up of either (Fig. E or Fig. F).	Does not write a focused summary	Writes a focused summary			

BASE	INDICATORS	EXPECTED RESPONSES	SCORING CRITERIA			
DASE			0	1	2	3
	and principles,					
	process and					
	purpose.					

Or:

4. In my village there is a man who was raised in the family of artists. Much as he was not trained at school, his love for art created him full time employment and that is how he has been able to earn a living. He has produced a number of artworks. And below is one of his artworks;





The approaches in his artworks are unique and original and have helped him to be recognized at both national and international levels.

Recently, he was selected to represent Ugandan artists at the world artists' conference. But, he is disadvantaged because he cannot read or write.

Task:

As a student of art and one of his admirers, produce a write up concerning the materials, his approach and why such artworks are produced.

BASIS OF ASSESSMENT FOR THE ITEM

BASE	INDICATORS	EXPECTED		SCORING	G CRITERIA	
DASE	INDICATORS	RESPONSES	0	1	2	3
Focused/ Relevant Introduction	Correct interpretation of the text and support.	Recognizes Fig G . as a Tie and Dye piece produced by an informally trained artist.	Learner does not recognize the artwork in the text or support	Learner recognizes the artwork as a Tie and Dye in either the text or the support	Learner recognizes the artwork as a Tie and Dye in both the text and the support	
Materials And Tools	Identifies and explains the necessary materials and tools	Identifies the materials and tools used in the artwork Tools Containers, heat source scissors, Cutters, flat surface, Gloves, Razorblades, Pencils, Pens. Materials Fixatives, assorted dyes, Fabric, water, threads, raffia, rubber bands etc.	Leaner does not explain or illustrate any material or tool.	Learner explains/illustrates one tool or one material	Learner explains/ illustrates one material and one tool	

BASE	INDICATORS	EXPECTED		SCORINO	G CRITERIA	
BASE	INDICATORS	RESPONSES	0	1	2	3
Elements	Explains the use of elements in the artwork.	Elements: Space, line, shape, colour	Learner does not explain any element of tie and dye	Learner explains 1-2 elements of tie and dye	Learner explains 3-4 elements of tie and dye	Learner explains 3-4 elements required and their relevance in the production of Tie and Dye artworks.
Principles	Explains the use of principles in the artwork.	Principles: Variety, balance, contrast, pattern, rhythm, harmony, unity.	Does not explain any principle of tie and dye	Explains 1-2 principles of tie and dye	Explains 3-4 principles of tie and dye	Learner explains 3-4 principles and their relevance in the production of Tie and Dye artworks.
Techniques/Pro cesses	Explains the process followed in the production of the artwork	Concept development Preparation of materials and tools Trialing (sketches) Manipulation of the materials Finishing (untying, drying, ironing, hemming) etc	Does not explain any of the steps followed in the production of a tie and dye art work	Explains 1-2 steps followed in the production of a tie and dye art work; in chronological order OR Explains 2 or more steps followed in the production of a tie and dye art work with no chronological order	Explains 3-4 steps followed in the production of a tie and dye art work in chronological order	Explains 5 and above steps followed in the production of a tie and dye art work in chronological order
Purpose	Explains the importance/use/f unctions of the	Explanations about the use/functions/ importance of the artwork (tie and	Does not explain any functions of the art work	Explains 1-2 functions of the art work	Explains 3-4 functions of the art work	Learner explains 5 and above functions of the art work

BASE	INDICATORS	EXPECTED		SCORING	G CRITERIA	
DASE	INDICATORS	RESPONSES	0	1	2	3
	artwork	dye); Decoration, income generation/employ ment, study purpose, cultural preservation, tourism, table cloth, attire etc.				
Focused/Releva nt Conclusion	A summary of the write up about the artwork.	Writes a focused summary on correct interpretation, materials and tools, elements and principles, process and purpose.	Learner does not write a focused summary	Writes a summary hinting on 2 of the following: - - materials - tools - Procedure - techniques - functions of the art work	Writes a summary hinting on 5 of the following: - - materials - tools - Procedure - techniques - functions of the art work	

612/1 ART AND DESIGN Paper 1 2024 1 hour 40 minutes



UGANDA NATIONAL EXAMINATIONS BOARD

Uganda Certificate of Education

ART AND DESIGN

Paper 1 Art History and Studio Technology-Theory

1 hour 40 minutes

INSTRUCTIONS TO CANDIDATES:

This paper consists of two sections; A and B. It has four examination items.

Answer one item from each section.

Answer **two** examination items in all.

Any additional item answered will **not** be scored.

All answers must be written in the answer booklet(s) provided.

SECTION A: Art History

Either

Item 1.

During the pre-historic times, artists made a variety of artworks using different materials and tools from their environments. Their community and personal needs guided them on the kind of artworks they would produce. Their artworks would be either functional or decorative. The support pictures in **Figures A** and **B** show some of their works.



Fig. A




Fig. B

However, in Uganda today, some artists make artworks without necessarily using their environments. This has led to a few people appreciating art in their communities.

Task:

Produce a write-up advising Ugandan artists on how best they can make their artworks appreciated in their communities.

Or

Item 2.

The Government of Uganda has received financial support from one of its development partners. The support is intended to renovate one of the sports stadiums in the country. The renovation is intended to improve on the strength and beauty of the walls of the sports facility.

Recently, the contractors who have been given this task visited the ancient buildings of Greece and Rome. They appreciated buildings which were constructed as early as the 7th Century and are still strong and attractive to date. Some of the buildings they saw are in **Figures C** and **D**.




Fig. C



Fig. D

The contractors were told that architectural art keeps evolving and they now propose to borrow some of the knowledge and practice they got from the Greek and Roman buildings to improve on the strength and beauty of the stadium.

Task:

Assuming you are one of the contractors to renovate the sports stadium in Uganda, explain the architectural components you would borrow from the ancient Greek and Roman artists to strengthen and beautify the walls of the sports stadium.

SECTION B: Studio Technology

Either:

Item 3.

Jacob loves art. During his leisure time, he likes visiting art galleries and craft shops. One time he bought these two pieces (Figure \mathbf{E} and \mathbf{F}) from one of the Art galleries he visited.



Fig. E




Fig. F

When he reached home, he hanged the two pieces in his sitting room. His children got excited about these artworks and they requested him to explain how the artworks are produced and the purpose they serve. Unfortunately, Jacob could not explain to his children and therefore had to look for help from someone else.

Task:

If Jacob selected you, explain in writing to his children what is required and how to produce anyone (either **Fig. E** or **Fig. F**) of the artworks above, and their purpose.

Or:

Item 4

In my village there is a man who was raised in the family of artists. Much as he was not trained at school, his love for art created him full time employment and that is how he has been able to earn a living. He has produced a number of artworks. Below is one of his artworks



Fig. G

The approaches in his artworks are unique and original and have helped him to be recognized at both national and international levels.

Recently, he was selected to represent Ugandan artists at the World Artists' Conference, but he is disadvantaged because he cannot read and write.

Task:

As a student of art and one of his admirers, produce a write up concerning the materials, his approach and why such artworks are produced.

612/2 ART AND DESIGN Paper 2 2024



UGANDA NATIONAL EXAMINATIONS BOARD

Uganda Certificate of Education

ART AND DESIGN

Paper 2 Art Making-Practical

New Lower Secondary School Curriculum
SCORING GUIDE

© 2024 Uganda National Examinations Board

Lower Secondary Art and Design Curriculum Sample Test Item- 612/2 and its Scoring/Success Criteria

Paper 2

Art Making (Practical)

1. Uganda celebrates her independence on 9th October each year. This year 2023, many guests have been invited from different countries of the world. The organizers of this function intend to give their visitors artistic gifts. They are tasking each school that offers art to participate in the preparation. The gifts to be given to the invited guests should provide lasting memories about Uganda's independence.

Task:

As an art student, provide an artwork which the organizers will give to the invited guests as gifts.

BASIS	INDICATORS	BANDS AND SCORES BASED ON ANALYTICAL RUBRIC					
		0	1	2	3		
Planning (Preliminary steps/sketches)	Brief supporting notes and or sketches about the concept(s) in the scenario	Does not provide sketches/plans, and supporting notes	Learner provides only sketches/plans with no supporting notes	Learner provides plans/sketches with supporting brief notes			

BASIS OF ASSESSMENT FOR ART MAKING (PRACTICAL)

BASIS	INDICATORS	BANDS AND SC	ORES BASED ON	ANALYTICAL	RUBRIC
Execution/Manip ulation	 Personal style/technique Demonstrates correct use of technology Effective use of materials and tools 		Demonstrates personal style/technique with minimal use of materials and tools	Demonstrates personal style/technique with moderate use of materials and tools	Demonstrates personal style/technique, with excellent use of technology, materials and tools
Elements	Space, line, shape, form, colour, texture, tone		Demonstrates minimal use of elements i.e. 1-2 Elements	Demonstrates moderate use of elements i.e. 3-4 Elements	Demonstrates effective use of elements. i.e.5 and more Elements
Principles	Balance, rhyth`m, unity, variety, proportion, contrast, pattern, movement, harmony		Demonstrates minimal use of principles i.e. 1-2 Principles	Demonstrates moderate use of principles i.e. 3-4 Principles	Demonstrates effective use of principles i.e. 5 and more Principles
Product/Output	 Finishing; Precision/accuracy, Neatness Appropriateness of the finishing technique. 		Demonstrates minimal finishing by way of neatness/ precision/ accuracy.	Demonstrates moderate finishing by way of neatness/ precision/ accuracy.	Demonstrates excellent finishing by way of neatness/ precision/ accuracy and personal style of working.